

#### **Product**

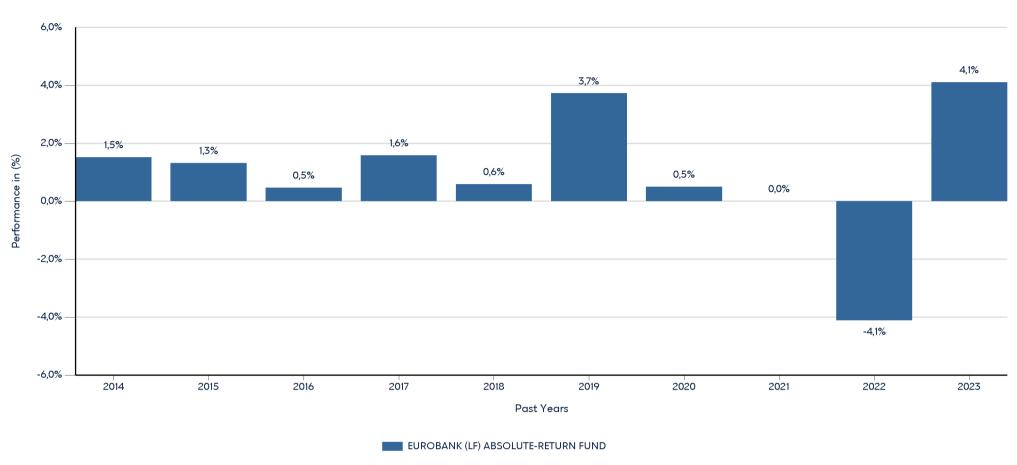
# EUROBANK (LF) ABSOLUTE-RETURN FUND

ISIN: LU0273968015

Past performance is not a reliable indicator of future performance. Markets could develop very differently in the future.

This chart shows the fund's performance as the percentage loss or gain per year over the last 10 years. It can help you to assess how the fund has been managed in the past.

### **Past Performance**



- Performance is shown after deduction of ongoing charges. Any entry and exit charges are excluded from the calculation.
- The chart shows the Investment Product's annual performance in EUR for each calendar year over the period 2013-2022. This Investment Product was launched in 9/10/2006.
- Further information about this fund are available on the web site www.eurobankam.gr.



#### **Product**

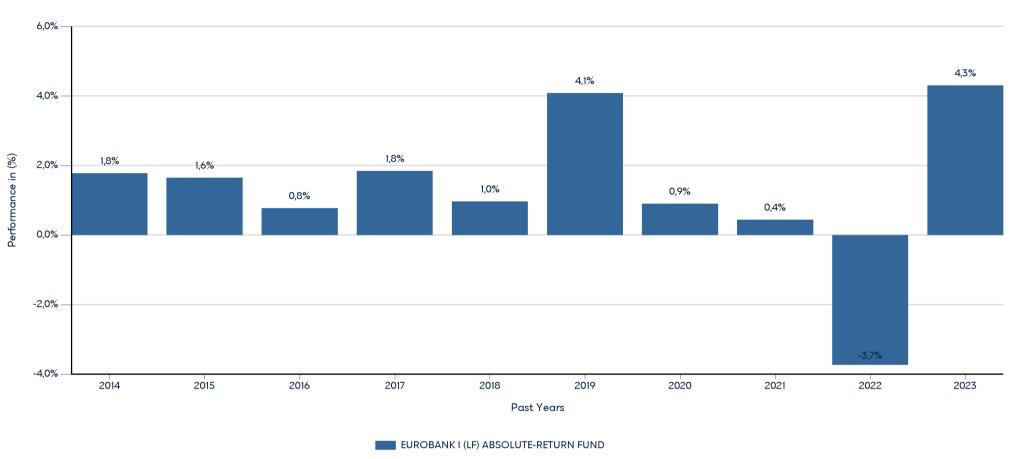
# **EUROBANK I (LF) ABSOLUTE-RETURN FUND**

ISIN: LU0273967983

Past performance is not a reliable indicator of future performance. Markets could develop very differently in the future.

This chart shows the fund's performance as the percentage loss or gain per year over the last 10 years. It can help you to assess how the fund has been managed in the past.





- Performance is shown after deduction of ongoing charges. Any entry and exit charges are excluded from the calculation.
- The chart shows the Investment Product's annual performance in EUR for each calendar year over the period 2013-2022. This Investment Product was launched in 7/12/2006.
- Further information about this fund are available on the web site www.eurobankam.gr.

# **PAST PERFORMANCES**

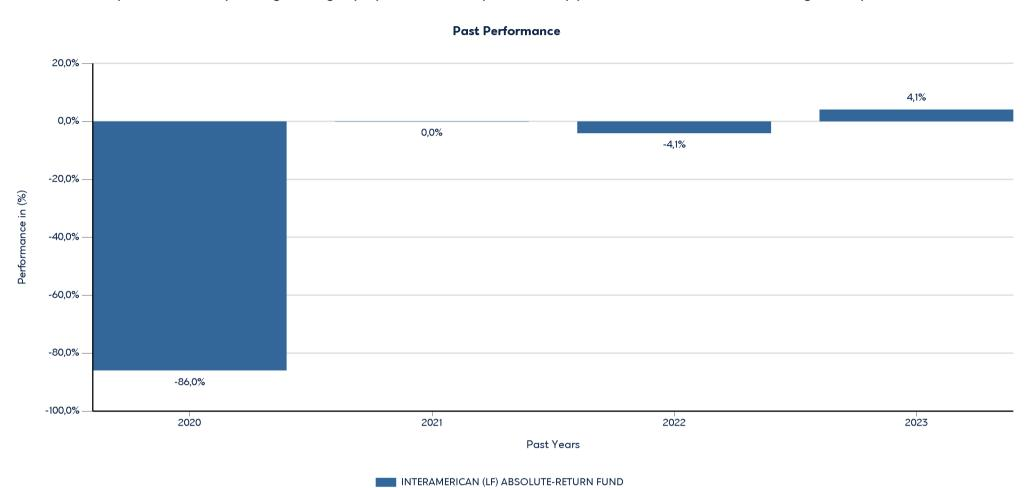
#### **Product**

### INTERAMERICAN (LF) ABSOLUTE-RETURN FUND

ISIN: LU2086749863

Past performance is not a reliable indicator of future performance. Markets could develop very differently in the future.

This chart shows the fund's performance as the percentage loss or gain per year over the last 4 years. It can help you to assess how the fund has been managed in the past.



- Performance is shown after deduction of ongoing charges. Any entry and exit charges are excluded from the calculation.
- The chart shows the Investment Product's annual performance in EUR for each calendar year over the period 2019-2022. This Investment Product was launched in 10/3/2020.
- Further information about this fund are available on the web site www.eurobankam.gr.



#### **Product**

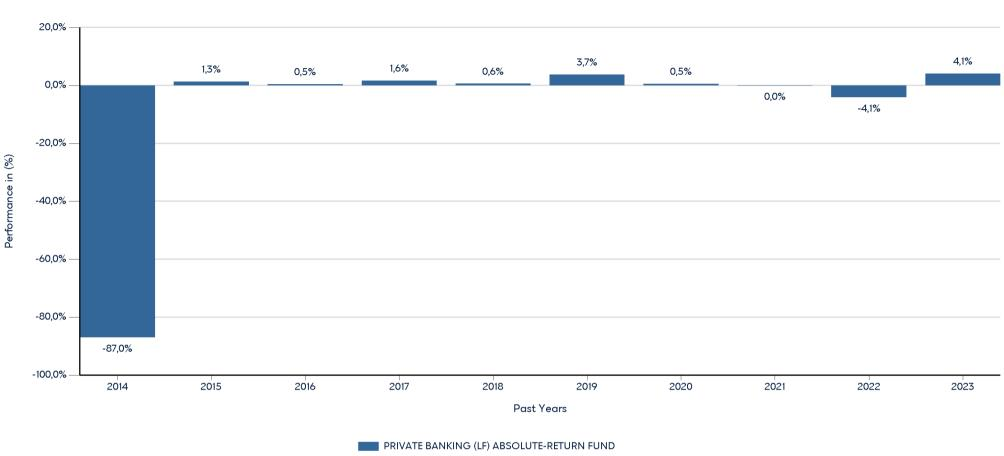
### PRIVATE BANKING (LF) ABSOLUTE-RETURN FUND

ISIN: LU1102786750

Past performance is not a reliable indicator of future performance. Markets could develop very differently in the future.

This chart shows the fund's performance as the percentage loss or gain per year over the last 10 years. It can help you to assess how the fund has been managed in the past.





- Performance is shown after deduction of ongoing charges. Any entry and exit charges are excluded from the calculation.
- The chart shows the Investment Product's annual performance in EUR for each calendar year over the period 2013-2022. This Investment Product was launched in 14/10/2014.
- Further information about this fund are available on the web site www.eurobankam.gr.

### **PAST PERFORMANCES**

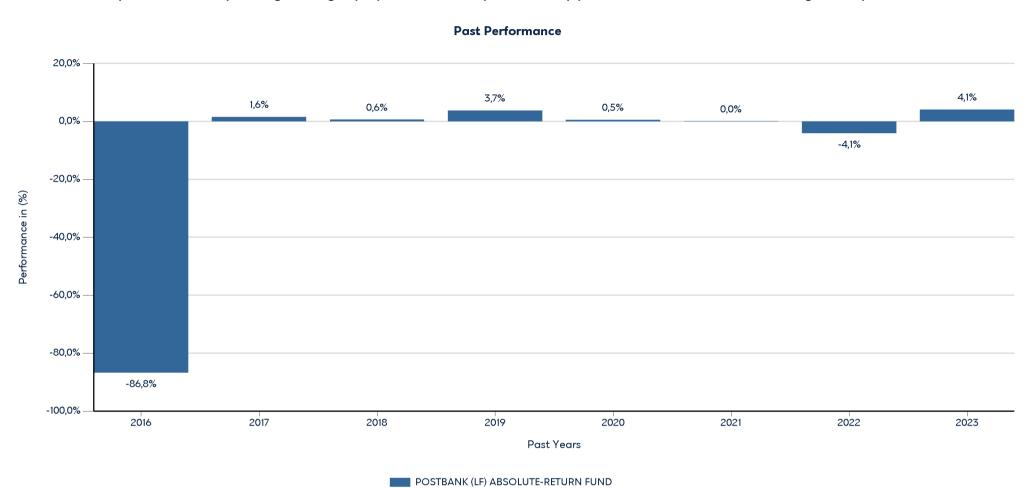
**Product** 

POSTBANK (LF) ABSOLUTE-RETURN FUND

ISIN: LU0273968288

Past performance is not a reliable indicator of future performance. Markets could develop very differently in the future.

This chart shows the fund's performance as the percentage loss or gain per year over the last 8 years. It can help you to assess how the fund has been managed in the past.



- Performance is shown after deduction of ongoing charges. Any entry and exit charges are excluded from the calculation.
- The chart shows the Investment Product's annual performance in EUR for each calendar year over the period 2015-2022. This Investment Product was launched in 8/3/2016.
- Further information about this fund are available on the web site www.eurobankam.gr.